

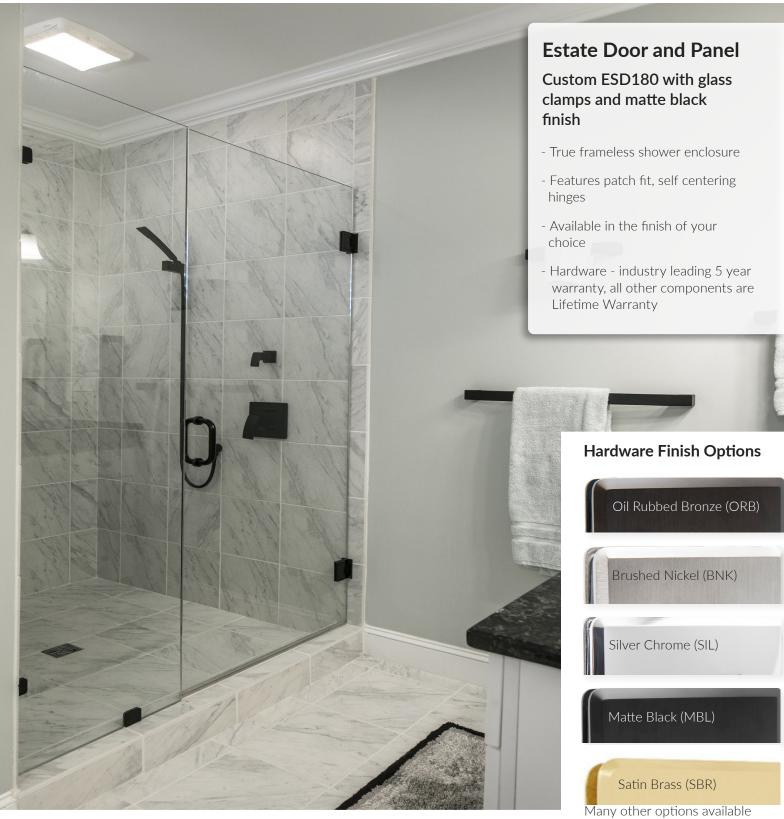


### **BUILT TO LAST A LIFETIME**

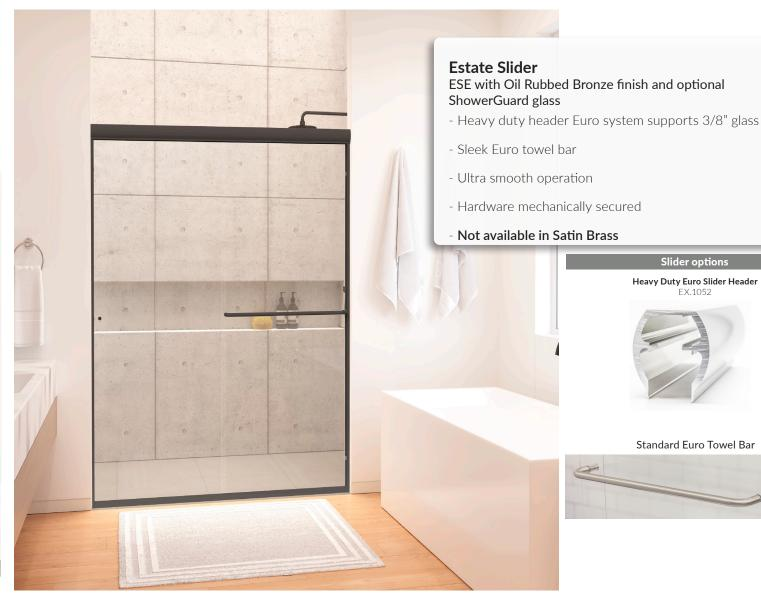
# **Estate Collection**

An expression of elegance, style and quality: 1/2" and 3/8" Frameless Swing Doors and 3/8" Sliders

- Custom made to your specifications in the USA and Canada
- Features all-glass style and durability for your bathroom
- Frameless 3/8" and 1/2" glass, the natural choice to highlight stone and tile work
- Backed by Agalite's industry leading Lifetime Warranty and 5 year hardware warranty









Diamon-Fusion available for all

\*Available in Low Iron options

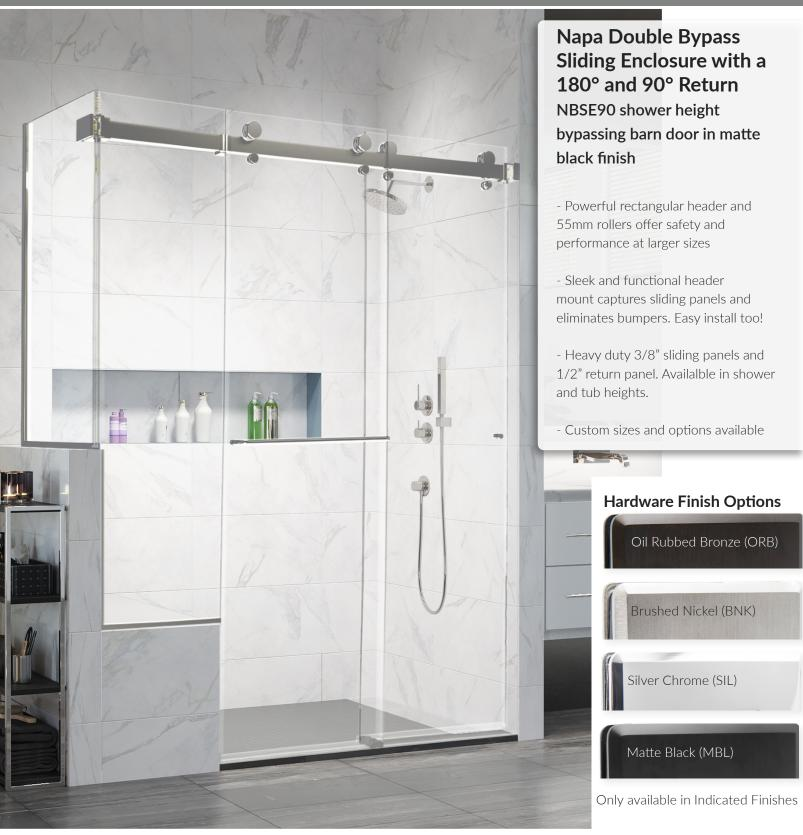
ShowerGuard available for Clear and Low Iron options

3

# Napa Collection

#### Frameless Barn Door Enclosures with Exposed Rollers & Headers

- 55mm stainless rollers glide frameless door on a powerful rectangular header system
- 3/8-in glass Double Bypassing slider in both shower and tub heights
- Innovative header block system captures the sliding panels eliminating panel bounce-back and the need for bumper stops







### Napa Double Bypass Sliding Enclosure

NBSE shower height bypassing barn door in matte black finish and 3/8" ShowerGuard glass

- Powerful rectangular header and 55mm rollers offer safety and performance at larger sizes
- Sleek and functional header mount captures sliding panels and eliminates bumpers. Easy install too!
- Quad water barrier system comes standard featuring the "Soft Sill"
- Capable of 60" wide by 90" tall unit








Standard Euro Towel Bar



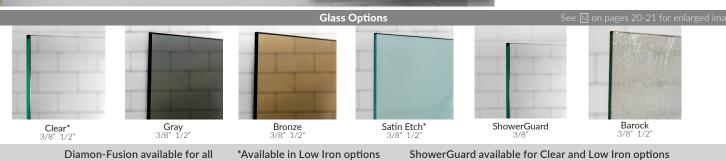
#### Optional Allure Slider Handles

Half D-Pull with cushioned knobs, one on each sliding panel



#### Napa Bypass Tub Enclosure NBTE in chrome finish and 3/8" glass

- Napa bypassing enclosures come in:
- Chrome (polished stainless)
   Brushed Nickel (brushed stainless)
- Matte Black (powder coat) - Oil Rubbed Bronze
- (powder coat)
- Tub height doors spanning up to 72"
- (consult size chart for limitations)
- Quiet siding panels

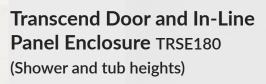


agalite.com

# **Transcend Collection**

#### Frameless Barn Door Enclosures with Exposed Rollers & Headers

- Exposed roller, frameless sliding door system features stainless steel bar and hardware
- 3/8" and 1/2" single "barn door" slider available in the most popular configurations
- Available as double bypassing slider in both shower and tub heights (3/8" glass only)



- Exposed roller, 3/8" or 1/2" frameless sliding door with single fixed panel
- Choice of three handle options:
- D-Pull, Mitered, and Ladder (shown)

All new "Soft Sill":

- Retains water inside the shower, but is soft on feet and toes
- Is wheelchair (ADA) friendly, wheels roll over the flexible fin and base
- Perfect for tub units
- Easy on forearms and elbows








#### Transcend Door with In-Line and 90° Return Panel TRSE290 (Shower and tub heights)

Comes standard with:

- Choice of four handle options: D-Pull, Mitered, Ladder (shown) .
- Transcend "Soft Sill"
- "Snap" glazing vinyl for dry glazing or "Centering Clip" for wet glazing.




#### **Transcend Door and In-Line Panel** TRSE180 (Shower and tub heights)

- Exposed roller, 3/8" or 1/2" frameless sliding door with single fixed panel.
- Same options as TRSE290















Diamon-Fusion available for all

\*Available in Low Iron options

ShowerGuard available for Clear and Low Iron options

# **Custom Napa and Transcend Barn Doors**

#### Frameless Barn Door Enclosures with Exposed Rollers & Headers

- Special heights, custom widths and unlimited configurations solve the most complex installations
- Style and strength gives you the confidence to design bold
- Agalite customer support and technical advice makes the design become reality

### Napa Inline, Notched and Buttresses Panels!








#### Innovate your design

Agalite offers customization options unequaled in the industry due to our unmatched glass fabrication

### **Transcend and Napa Bypassing Sliders**





### **Barn Door Glass Options**



9

# Hardware

#### **HINGES**

**Beveled** Collection



Squared Collection



WALL MOUNT HINGE Light Duty: 1/4" Beveled: HA.2641

Standard Duty: 3/8" or 1/2" Beveled: HA.2601 Beveled Adjustable: HA.2621 Squared: HA.2611 Squared Adjustable: HA.2631

Heavy Duty: 3/8" or 1/2" Beveled: HA.2671 Squared: HA.2681

#### **CLAMPS**





135° HINGE Light Duty: 1/4" Beveled: HA.2644

Standard Duty: 3/8" or 1/2" Beveled: HA.2604 Beveled Adjustable: HA.2624 Squared: HA.2614 Squared Adjustable: HA.2634

Heavy Duty: 3/8" or 1/2" Beveled: HA.2674 Squared: HA.2684






180° HINGE Light Duty: 1/4" Beveled: HA.2642

Standard Duty: 3/8" or 1/2" Beveled: HA.2602 Beveled Adjustable: HA.2622 Squared: HA.2612 Squared Adjustable: HA.2632

Heavy Duty: 3/8" or 1/2" Beveled: HA.2672 Squared: HA.2682



**PIVOT HINGES** Beveled: HA.2605 Squared: HA.2615



Oil Rubbed Bronze ORB (Anodized)

Additional finishes available upon request.



### HEADER, WALL CHANNELS & VINYLS





Header Vinyl VN:4010.CLR

and 3/8" glass

3/8" Wet Glaze Wall Channel EX.1014

1/2" Wet Glaze Wall Channel



3/8" DRY or WET Channel EX.1018

**Centering Clip** BP.3204.CLR

Snap Vinyl VN:4031.CLR

Stall Header EX.1082

Use with EX.1082

Use with EX.1082

EX.1015

Dry: use VN.4041 Wet: use SP.2221

Use with EX.1018 Use with EX.1018 when dry glazing 3/8" glass

when wet glazing 3/8" glass

#### NAPA ROLLERS & ACCESSORIES (Available in matte black)





HA.3202

HA.3203

HA.3204

HA 3206

HA.3208

Anti-Jump

HA.3006

HA.3009

HA.3011

HA.3012

HA 3021

HA.3025

HA.3002

HA.3201

7mm Bumper Stop\*

Anti Jump



Capture Clips\* HA.3209 HA.3210 BP.5011

Center Guide HA.3212

Header

59 1/2" HA.3230

72 1/2" HA.3231







Roller

Roller

HA.3001

30mm Bumper Stop\* Header Shim 1mm\* Header Wedge\*

Wall Collar/Puck

\*Not shown

HA 3004





Single Guide HA 3005

HA.3028

Stopper HA.3003





Double Guide HA.3012

ACCESSORIES

1/2" Insert

90° Adaptor\*

Double Guide

. Double Adaptor\*

59 9/16" Header\*

52 9/16" Header\*



STANDARD KNOB Back-to-Back: HA.2791

**ROBE HOOK** HA.2821



180 GLASS TO GLASS OPERABLE TRANSOM CLAMP

Agalite hardware comes standard with the Estate Collection or can be purchased separately

### **HEAVY GLASS & ALLURE PULLS**



6" comes standard (HA.2701)

8" is optional (HA.2702)

LADDER PULL 6" x 10" (HA.2708) 8" x 12" (HA.2709)

#### HEAVY AND ALLURE COMBOS



D-PULL TOWEL BAR COMBO 6" x 18" (HA.2711) 6" x 24" (HA.2714)



MITERED TOWEL BAR COMBO 6" x 18" (HA.2731) 6" x 24" (HA.2734)



MITERED PULL 6" (HA.2704) 8" (HA.2705)



C-PULL 6" (HA.2706)



HA.2722 at 22" (top), HA.2728 at 28" (bottom). Also available in 20", 24" and 26" lengths.

#### HEAVY AND ALLURE FIXED PANEL TOWEL BARS



STANDARD TOWEL BAR 18" - HA.2741 or 24" - HA.2744



MITERED TOWEL BAR 18" - HA.2751 or 24" - HA.2754

11

Header Plate\*



59 9/16" Bypass Hdr\* HA.3030 84" Custom Bar\* 104" HD Header\* HA.3031 HD Bar Anchor bag\* BP.5006



HA.3007

**Panel Connector** 

90° Adapter HA.3214 HA 3212

**Guide Inserts** Stopper HA.3216 HA.3215 for

Installation Bag\* \*Not shown

# **Elite Collection**

- Elite Innovative Styling: 1/4" Semi-Frameless Door with 3/8" Sidelite Panels
- Minimizes sight lines by eliminating aluminum headers and center posts
- Features precision parts for an unobstructed view and unmatched water protection



### **Elite Swing Door**

SESD290 with notched panel, chrome finish and clear glass

- 1/4" semi-frameless door
- 3/8" sidelite panels
- No header or center posts
- Continuous hinge
- Clear-Poly magnetic strike and drip deflector

#### Hardware Finish Options

Oil Rubbed Bronze (ORB)


Brushed Nickel (BNK)




Matte Black (MBL)

See page 21 for additional finishes

AGALITE





\*Available in Low Iron options

Satin Etch\* 1/4" 3/8"

Barock 1/4" 3/8" Rain 1/4" 3/8"

Diamon-Fusion available for all

Gray 1/4" 3/8"

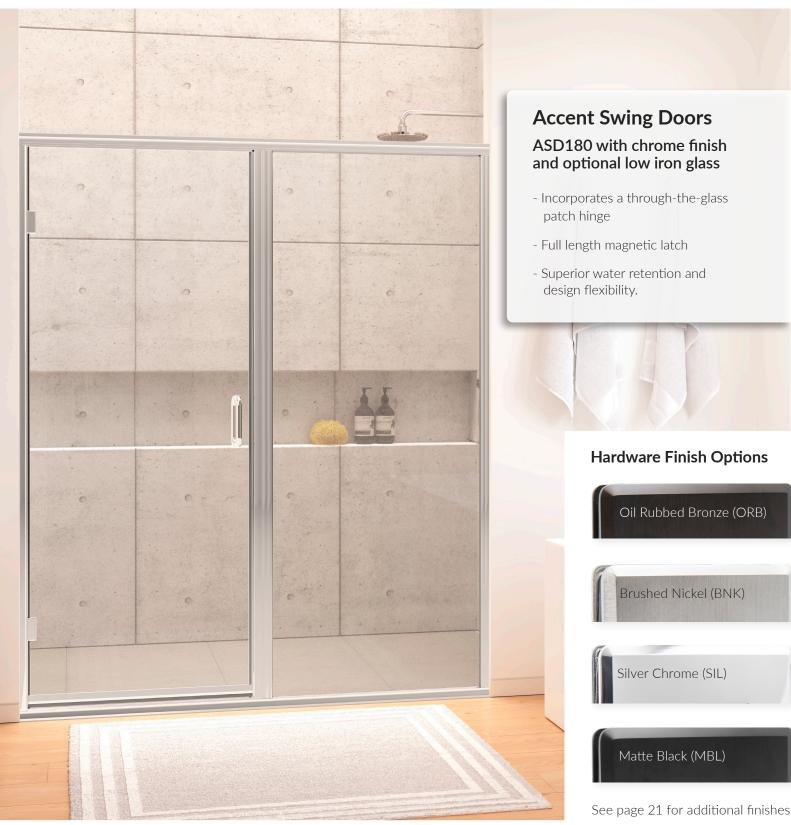
Clear\* 1/4" 3/8"

ShowerGuard available for Clear and Low Iron options

# **Accent Collection**

Affordable Indulgence: 1/4" Semi-Frameless Swing Doors and Sliders

- European styled hardware and a frameless look creates the perfect atmosphere for any bath or shower
- Features frameless 1/4" glass doors with 1/4" sidelites for durability and solid construction
- Backed by Agalite's industry leading Lifetime Warranty providing peace of mind and years of worry-free use







Optional Euro Header

EX.1020


Standard Stall Header

EX.1021

#### **Accent Sliders**

#### ASE with optional Euro Header and Euro towel bar

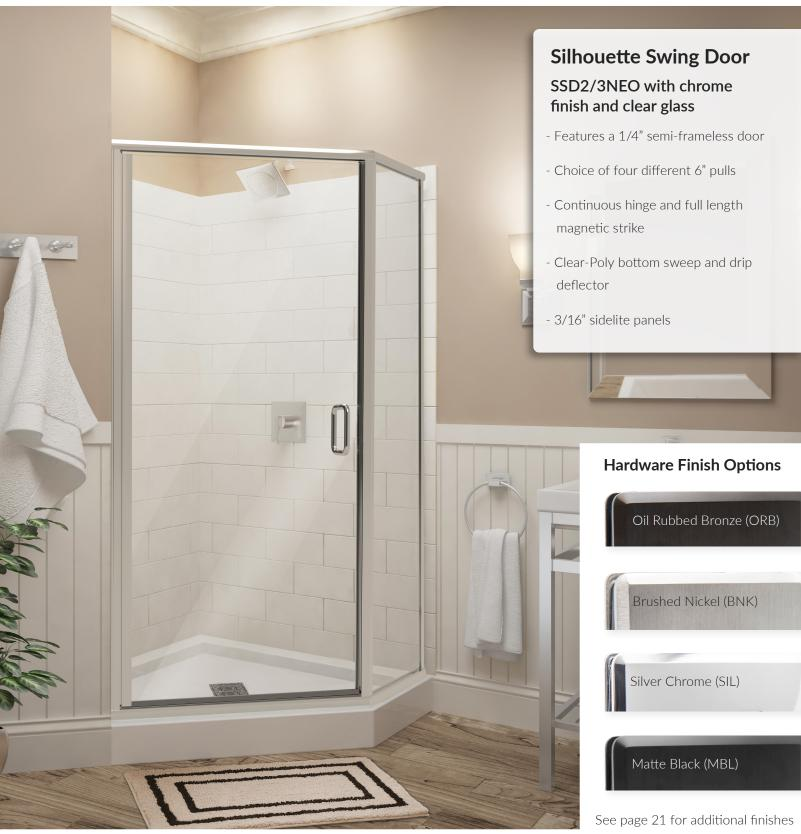
- Stylish Cove header and Traditional tubular towel bar comes standard
- Refined single pocket tub jamb and Sure-Trac guide system set Accent apart
- Superior durability and water protection



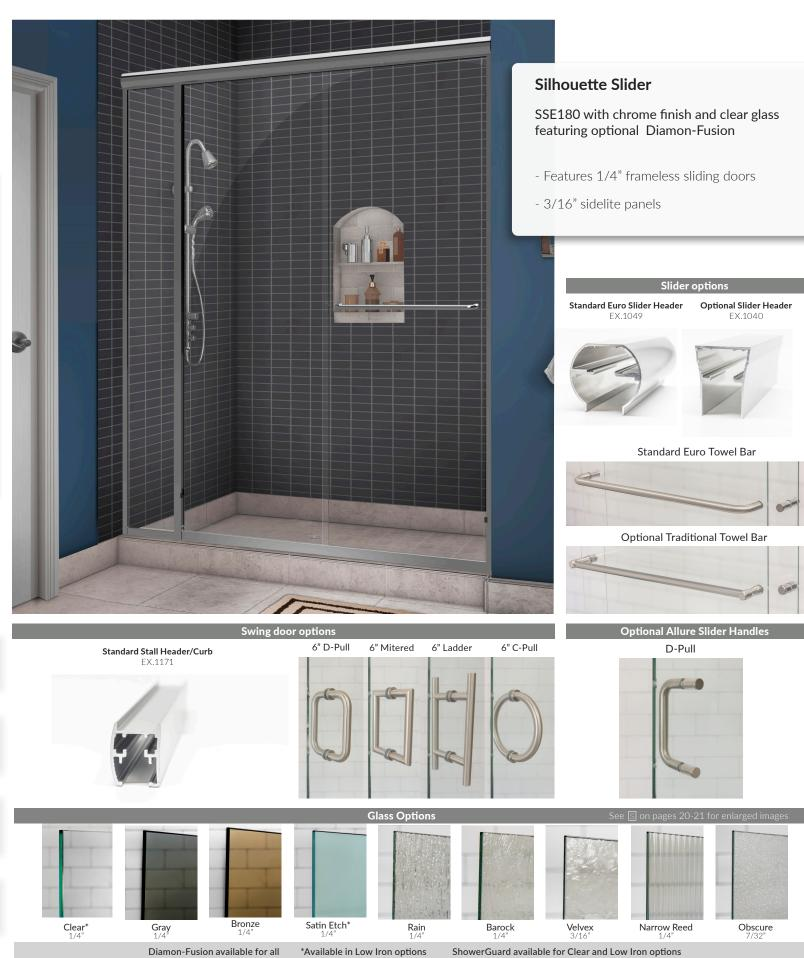


# **Silhouette Collection**

- Essential Elegance: 1/4" Semi-Frameless Door with 3/16" Sidelite Panels
- 1/4" frameless sliders feature Euro headers and towel bars
- 1/4" semi-frameless swing doors with 3/16" sidelites and continuous hinge
- Handles and hardware securely attached through holes in the glass, resulting in years of trouble-free operation







agalite.com

17

# **Vision Collection**

Style and Durability without the Frame: 3/16" Semi-Frameless Swing Door and Frameless Sliders

- Swing doors feature innovative magnetic handle and reversible hinge design
- Sliders come standard with Traditional Header, double towel bar and through-the-glass hanger brackets for years of worry-free use and smooth operation.



### Vision Swing Door VSD180 with chrome

### finish and clear glass - Features a 3/16"

- Features a 3/16" semi-frameless door
- 3/16" sidelite panels
- Continuous hinge and full length magnetic strike
- Clear-Poly bottom sweep and drip deflector



### Hardware Finish Options

Brushed Nickel (BNK)

Silver Chrome (SIL)



#### Slider options

Standard Slider Header EX.1040



#### Standard Double Towel Bar



#### **Vision Slider**

VSE with brushed nickel finish and Clear glass

- Features a 3/16" frameless sliding door
- Cove header and double towel bar

Swing Door options

Standard Stall Header/Curb EX.1171



#### **Glass Options**





Standard Handle



### Vision Swing Door VSD with chrome finish and clear glass

- Features a 3/16"semi-frameless door
- Continuous hinge and full-length magnetic strike
- Clear-Poly bottom sweep and drip deflector



# **Glass Types**





Ultra Clear (Low-Iron)

ETRNASES




Satin Etch (CrystalEtch available)





Clear

ETRNASESV



ShowerGuard (Low-Iron available)

ETRNASES



Obscure (P516)

AS

Rain

ETRNASES

### **Glass Protection**

JIAMON-FUSION INTERNATIONAL

Glass Protection with a Lifetime Warranty!

 Diamon-Fusion is available for every Agalite Collection in every thickness, texture applied to both sides of the glass. · Keeps glass looking like new · Reduces water spots · Always easier to clean · Stays cleaner for longer · Significantly reduces the growth of bacteria.

#### GUARDIAN SHOWERGUARD

ShowerGuard offers a limited lifetime warranty and is available in clear and low iron glass for the Agalite Estate, Transcend, Elite and Accent Collections in 1/4" (6mm),
3/8" (10mm) and 1/2" (12mm). It is available on one side of the glass.








# **Hardware Finish Options**

Standard electro-plate or powder-coat finishes





**High Definition Glass** is a new high resolution printed glass available from Agalite. HD Glass provides a new medium for artistic expression while enabling control over all architectural and decorative glass properties. The versatility of digital printing combined with durability of ceramic inks makes HD Glass the preferred choice for any artistic glass application.



## **Designer Glass**

Specialty edgework for top and side designs to add the designer touch to your bathroom. Popular options include mountain and arch tops and soft curved edge sliders.

#### **Decorative Glass Designs**



Mountain Top



Arch Top

#### Soft Curve Sliders



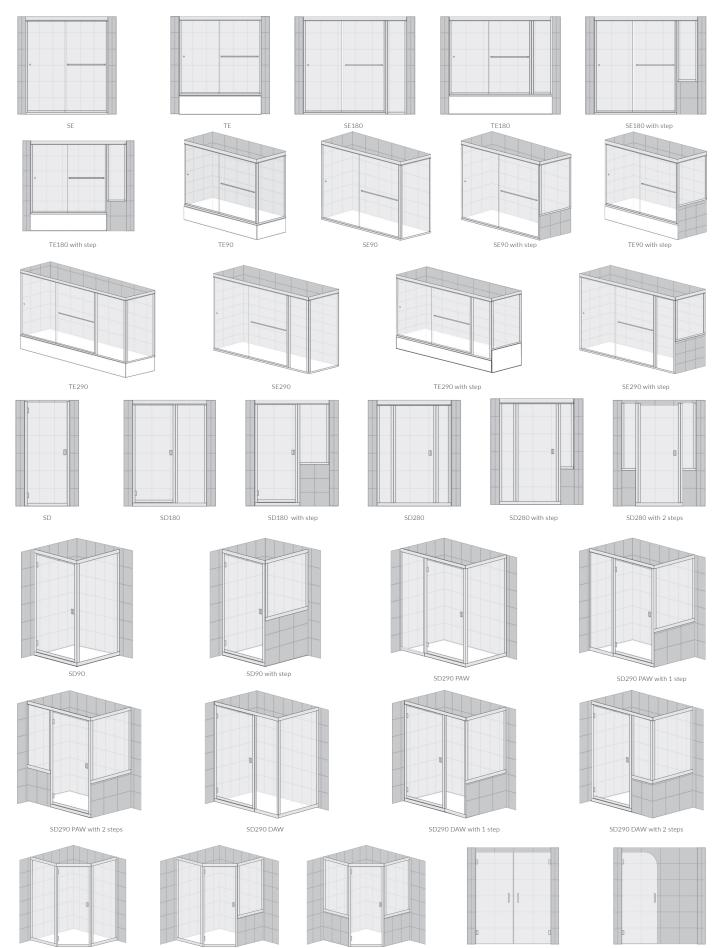
"Two Bump" Agalite Soft Curve Slider Model SCS02



"Three Bump" Agalite Soft Curve Slider Model SCS03

#### Call for custom configurations not shown below

# Configurations



SD NEO ANGLE

SD NEO with 1 step

SD NEO with 2 step

Double door

23



Canada 1-800-242-8488 / f: 604-420-8896

Dallas, TX 1-855-373-6865 / f: 972-247-4173

Phoenix, AZ 1-602-323-9400 / f: 602-323-9404

Pueblo, CO 1-800-269-8342 / f: 719-948-9532

Salt Lake City, UT 1-800-552-2227 / f: 425-656-2639

Seattle, WA 1-800-552-2227 / f: 425-656-2639

South Bend, IN 1-800-269-8343 / f: 574-282-8108

Southern California 1-800-550-9060 / f: 714-632-0953

Union City, CA 1-800-550-9060 / f: 510-487-1145

Wilsonville, OR 1-800-552-2227 / f: 425-656-2639

#### Lifetime Warranty

Agalite Bath and Shower Enclosure extends a Limited Lifetime Warranty on products supplied to

dealers and residential customers:

• Hartung Glass Industries warrants the Agalite Bath and Shower Enclosures Limited Lifetime Warranty pursuant to the Hartung Glass Industries Standard Warranty available at www.Agalite.com/warranty

• Purchaser must complete online registration within 30 days of purchase. To activate warranty go to: www.Agalite.com/warranty and click "Register On-line"

Distributed by:

Website: www.agalite.com Email us: info@agalite.com